PROSSER

STANDARD-LINE®

Series: 9-55000, 2 Stage High Head 2" NPT Female Discharge

Submersible Dewatering Pumps

DIFFUSER...... 356T6 Aluminum, Hard Anodized SUCTION CASE 356T6 Aluminum, Hard Anodized, with wear resistant polyurethane liner FRAME & OUTER CASE...... 6063T6 Aluminum, Hard Anodized WEAR PLATEPolyurethane PUMP SHAFTStainless Steel IMPELLER Hardened 17-4 Stainless Steel HARDWARE Stainless Steel O-RINGS Buna-N Design...... Tandem mechanical, Oil lubricated SEAL **INBOARD** Material Rotating Face - Carbon Stationary Face - Ceramic Elastomer - Buna-N Hardware - 300 Series Stainless OUTBOARD Material...... Rotating Face - Silicon Carbide Stationary Face - Silicon Carbide Elastomer - Viton® Hardware - 300 Series Stainless Holes **UPPER BEARING:** Design...... Single Row, Shielded, Ball Lubrication Prelubricated high-temperature grease Load...... Radial LOWER BEARING: Design...... Single Row, Shielded, Ball Lubrication Prelubricated high-temperature grease Load...... Radial & Thrust CORD ENTRY...... 50Ft. (15m) with Strain Relief and Pressure Grommet for Sealing Design..... NEMA Design B - Three Phase, MOTOR: Squirrel Cage Induction Insulation Class F

CONTROL: Three Phase Rainproof NEMA 3R. Provides with Circuit Breaker for overload and short

circuit protection OPTIONAL EQUIPMENT...... Watertight, NEMA 4 Control. Discharge Adapters kits, Carrying Handle, Sludge Strainer, Viton® Seals, and Lift

Cord. See accessory section for additional information.


50HZ DATA AVAILABLE UPON REQUEST

WARRANTY INVALID IF CORRECT PROSSER CONTROL IS NOT USED AT ALL TIMES.

WEIGHT Pump Only - 73 lbs./ 33 kg. Control - 12 lbs./ 5.4 kg. Cord - .27 lbs/Ft /.40kg/m

SHIPPING WT./STD. UNIT Pump, Cord & Control Domestic - 102 lbs. / 46 kg

Export - 139 lbs. / 4.5 Cu. Ft.



9-55000, 5.0HP, 3Ph Series: 2 Stage





DESCRIPTION:

Prosser's small but powerful Portable Electric Submersible Pumps are compact, lightweight units. They are quiet and will operate in any position. No priming, suction hose or foot valves are required. Prosser pumps can be easily staged for higher head applications. The patented outboard shaft seal on this pump is a specially designed silicon carbide abrasive resistant type "S" shaft seal, which offers greater service life. A special abrasion resistant suction case lining and wear plate is a standard feature that protects the pump against wear from abrasive laden water.

The unique in-line design assures a cool running motor with heat transferred to the pumped liquid. Prosser pumps can operate in up to 140°F (60°C) temperature water and within a range of 5 to 9PH.

Before pumping fluids other than water consult the factory, giving fluid, fluid temperature, specific gravity, viscosity, capacity in USGPM and total head and/or pressure requirements, including friction loss through discharge line, fittings, valves, etc.

> SECTION A PAGE 25 DATE 7/05

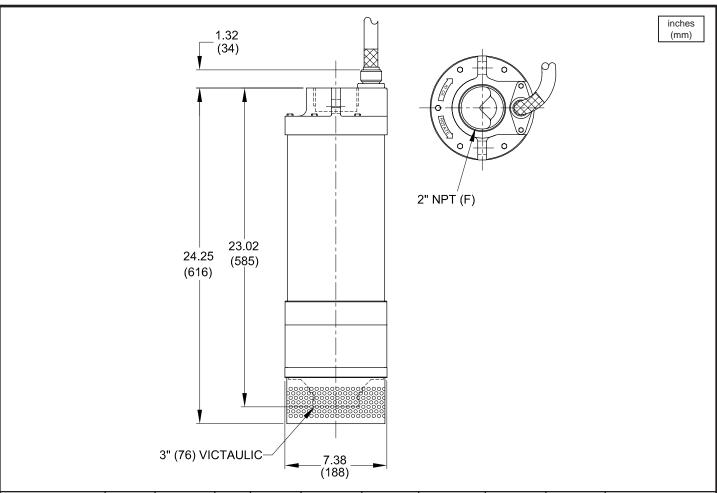
STANDARD-LINE®

Series: 9-55000, 2 Stage, High Head

2" NPT Female Discharge

PROSSER

Submersible Dewatering Pumps



PART NO.	HP	VOLT/PH	Hz	RPM (Nom.)	NEMA START CODE	FULL LOAD AMPS	LOCKED ROTOR AMPS	CORD SIZE	CORD TYPE	MAX. CORD LENGTH
PUMP w/RAINPROOF CONTROL										
9-55132-03	5.0	230/3	60	3450	Н	15.2	87.8	12/4	SOW	245Ft./75m
9-55134-03	5.0	460/3	60	3450	Н	7.6	43.9	12/4	SOW	982Ft./299m
9-55135-03	5.0	575/3	60	3450	Н	6.1	35.1	12/4	SOW	1392Ft./424m
PUMP w/OPTIONAL WATERTIGHT CONTROL										
9-55132-04	5.0	230/3	60	3450	Н	15.2	87.8	12/4	SOW	245Ft./75m
9-55134-04	5.0	460/3	60	3450	Н	7.6	43.9	12/4	SOW	982Ft./299m
9-55135-03	5.0	575/3	60	3450	Н	6.1	35.1	12/4	SOW	1392Ft./424m

Pump rated for operation at \pm 10% voltage at motor.

IMPORTANT!

- 1.) PUMP MAY BE OPERATED "DRY" FOR EXTENDED PERIODS WITHOUT DAMAGE TO MOTOR AND/OR SEALS.
- 2.) THIS PUMP IS APPROPRIATE FOR THOSE APPLICATIONS SPECIFIED AS CLASS I DIVISION II HAZARDOUS LOCATIONS. THE CONTROL SUPPLIED WITH THE PUMP IS NOT APPROPRIATE FOR HAZARDOUS LOCATIONS.
- 3.) THIS PUMP IS NOT APPROPRIATE FOR THOSE APPLICATIONS SPECIFIED AS CLASS I DIVISION I HAZARDOUS LOCATIONS.
- 4.) INSTALLATIONS SUCH AS DECORATIVE FOUNTAINS OR WATER FEATURES PROVIDED FOR VISUAL ENJOYMENT MUST BE INSTALLED IN ACCORDANCE WITH THE NATIONAL ELECTRIC CODE ANSI/NFPA 70 AND/OR THE AUTHORITY HAVING JURISDICTION. THIS PUMP IS NOT INTENDED FOR USE IN SWIMMING POOLS, RECREATIONAL WATER PARKS, OR INSTALLATIONS IN WHICH HUMAN CONTACT WITH PUMPED MEDIA IS A COMMON OCCURRENCE.

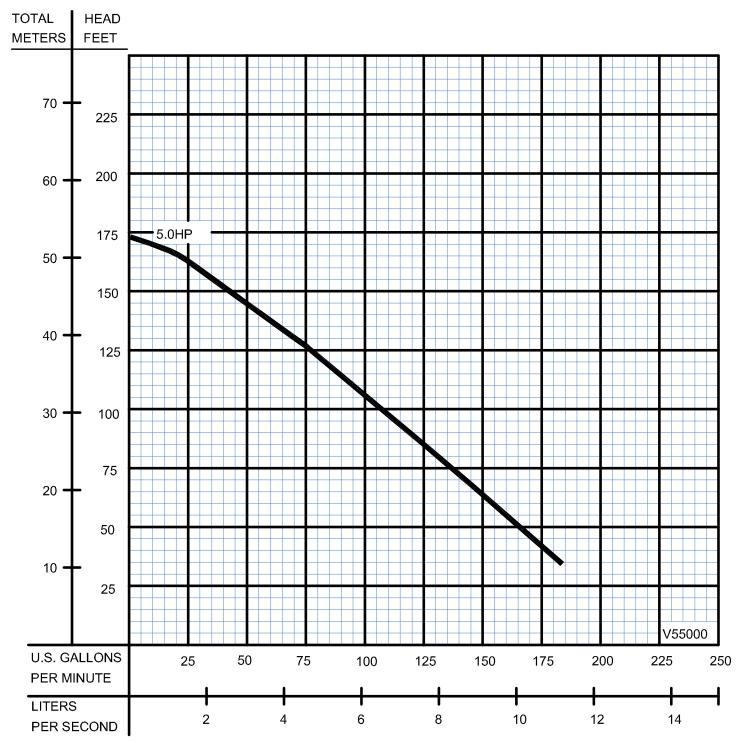
SECTION A PAGE 26 DATE 7/05

PROSSER

STANDARD-LINE®

Performance Curve, 9-55000, 2 Stage 5.0HP, 3450RPM, 60Hz

Submersible Dewatering Pumps



Testing is performed with water, specific gravity 1.0 @ 68° F @ (20°C), other fluids may vary performance

STANDARD-LINE®

PROSSER

Controls for Series: 9-55000, 2 Stage NEMA 3R Rainproof & Optional NEMA 4 Watertight

Submersible Dewatering Pumps

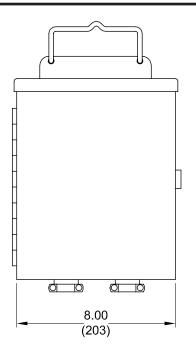
CONTROL NEMA 3R, RAINPROOF

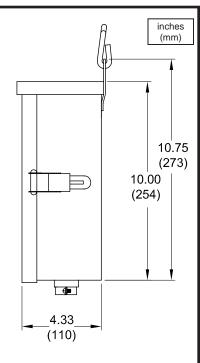
 Pump P/N:
 Control P/N

 9-55132-03
 9-810834-03

 9-55134-03
 9-500834-03

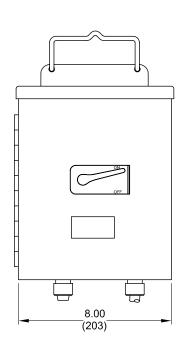
 9-55135-03
 9-500835-03

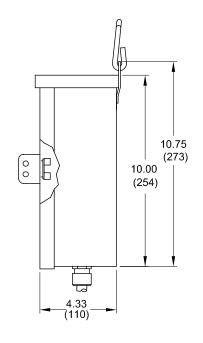




OPTIONAL - CONTROL NEMA 4, WATERTIGHT

Pump P/N:Control P/N9-55132-049-810834-049-55134-049-500834-049-55135-049-500835-04





SECTION A PAGE 28 DATE 7/05